



Logo & Badge Guidelines

VERSION 2





Contents

About RESP-FIT	3
Logo and Badge(s)	4
Logo & Badge Lock-up	5
Pledge Badge, Icon and Certificate	6
Badge and Pledge Examples	7
Badges on Social Media	8
Approved and Unapproved Use of Logo and Badge(s)	9
Contact	10



About RESP-FIT

About RESP-FIT

RESP-FIT is a voluntary national respirator fit testing training and accreditation program. It seeks to provide best practice guidance for industry, workers and fit testers alike to ensure worker health is protected when wearing any tight fitting respirator.

Respiratory Protective Equipment (RPE) play an important role as the last line of defence to protect worker's health from chemicals such as solvents, gases, diesel particulate and dusts like silica and asbestos.

Even after selecting the correct RPE, often it may not fit properly because of facial shapes, beards and stubble, and as a result the worker will not be protected.

Only fit testing can provide confidence to both the worker and the employer/PCBU that the RPE can adequately fit and will provide the intended protection when correctly worn each and every time on the job.

The RESP-FIT program has been developed and is managed by the Australian Institute of Occupational Hygienists (AIOH).

The program was developed by a number of industry stakeholders, such as current RPE fit testers, Occupational Hygienists, Regulators, RPE manufacturers, PPE distributors, and industry associations.

Language

When referring to the product, testing and training programs in written or visual materials, the correct representation of RESP-FIT is in capital letters with a hyphen between the two words. Do NOT use:

Resp-Fit 🗶
Resp-fit 🗴
resp-fit 🗶
respfit 🗶
RespFit 🗶
Respfit 🗶
RESPFIT 🗶

The correct format is: RESP-FIT \checkmark



Logo and Badge(s)

Logo

The RESP-FIT logo for use by members is the square version with the "An AIOH program" tagline.

It is important that the logo is not altered in any way, including stretching, distortion or recolouring.

Badges

The RESP-FIT accreditation badges cover the 5 sectors where members can be accreditated. approved or affiliated with the RESP-FIT program.

RESP-FIT Training and Accreditation covers the three methodologies below:

Qualitative (QLFT) – Aerosol Taste Test (ATT); _

Quantitative (QNFT) - Ambient Aerosol Condensation Nuclei-counting (CNC); Quantitative (QNFT) - Controlled Negative

Pressure (CNP).

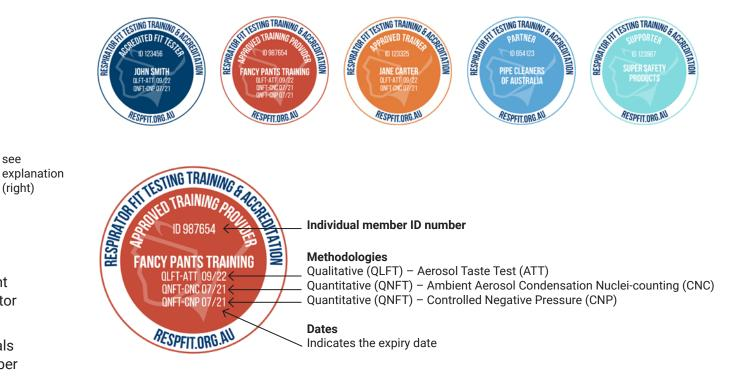
Organisations who chose to become Supporters or **Partners** of the RESP-FIT program are important conduits for promoting competent person respirator fit-testing.

see

(right)

Personalised badges will be supplied for individuals and organisations via the RESP-FIT website member section.







Logo & Badge Lock-up

Accredited members of the RESP-FIT program can display the logo and relevant badge(s) on email signatures, websites and marketing materials. The badge(s) can be used without the RESP-FIT logo if preferred.

Guidelines for use

- The RESP-FIT logo and badge(s) must always appear on a white background
- If used, the RESP-FIT logo must appear to the left of the badge(s)
- Smallest size for the RESP-FIT logo is 18mm wide (213px)
- Smallest corresponding size for the badge is 21mm (248px)
- When more than one badge is allocated to an individual or company, the order of applicable badges should appear as:
- Accredited Fit Tester
- Approved Trainer
- Approved Training Provider
- Partner
- Supporter

See next page for examples.



Use a 50% size of the mask as an indicator of the space between the logo and badge(s), example below:







Align the top and bottom edges of the badge as shown here, with the tagline "An AIOH Program" below the

bottom edge of the badge.

Pledge Badge, Icon and Certificate

Workplaces who are engaging accredited fit testers can sign up to the RESP-FIT Pledge as an outward and ongoing commitment to respiratory protection control and fit testing as part of their worker health protections.

The Pledge Badge and Certificate are issued to workplaces who have signed up to the RESP-FIT Pledge and have had fit testing conducted by an accredited fit tester which has been registered and confirmed.

A registered fit test within the past 12 months is required to maintain a current Pledge.

A register of all current Pledge organisations can be found on the RESP-FIT website. The badge and certificate can be downloaded from the RESP-FIT website via the organisation member log in https://respfit.org.au/login/



Pledge Badge





AN AIOH PROGRAM

Pledge Icon



Pledge Certificate



Badge and Pledge Examples

The order of applicable badges (as per page 4)



Examples of how badges can be used:

Individual: John Smith Example email signature

John Smith Fancy Pants Training . 10 Safety Way, Careville NSW 2000 m 0400 123 456 . e john.smith@fancypantstraining.com.au



Organisation: Fancy Pants Training Example website footer

FANCY PANTS

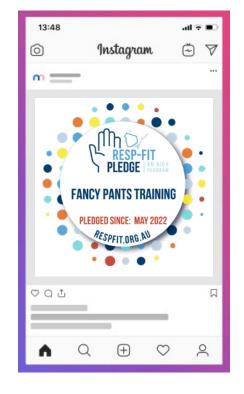
Fancy Pants Training 10 Safety Way, Careville NSW 2000





Badges on Social Media

RESP-FIT encourages subscribers and users to share badges on social media platforms to spread the word about the importance of fit testing and the correct use of Respiratory Protective Equipment (RPE).









Approved and Unapproved Use of Logo and Badge(s)

Approved use

The RESP-FIT logo and badge(s) must be used in an honest, professionally and positive manner.

They must be used in their entirety in the same form as displayed in these Guidelines.

Members may use the logo and badge(s) on their website, emails, business cards, stationery and advertising/marketing materials or in any other comparable manner to display, communicate and promote the user's membership with RESP-FIT.

Unapproved use

The RESP-FIT logo and/or badge(s) must not be used to give the appearance of creating an endorsement, certification, accreditation or approval of a particular product, service or document such as a report, letter, submission, article, certification, presentation, means of demonstrating compliance or certification or other comparable media by RESP-FIT.


The RESP-FIT logo and/or badge(s) must not be physically altered or modified in any way including its proportions, font, design, arrangement, colours or elements or animated, morphed or otherwise distorted in perspective or appearance. Further to this, the RESP-FIT logo and/or badge(s) should never be tilted, rotated, skewed, expanded, condensed or placed inside a shape or outlines. No elements may be deleted, altered, rearranged or resized.

The RESP-FIT logo and/or badge(s) must not be used independent or not in conjunction with the member's name, business name and/or logo.

The RESP-FIT logo and/or badge(s) must not be used in any manner that damages or discredits the AIOH or tarnishes its reputation and goodwill, is false or misleading, violates the rights of others, any law, regulation or mischaracterises the relationship between the AIOH and the member.

The RESP-FIT logo and/or badge(s) must not be the primary, dominate or most prominent feature on the web page or in any other non-AIOH material such as advertising/marketing materials.







Contact

For more information about the RESP-FIT logo and badge guidelines and how to apply it to your communication materials, please contact:

Mark Reggers respfit@aioh.org.au



V2 | SEPTEMBER 2022